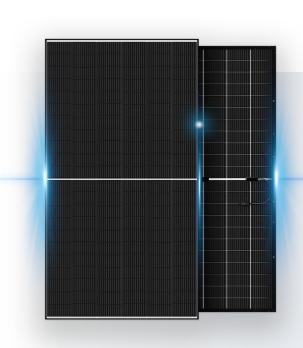
# FUSION 2 SOLAR MODULE



The REA FUSION 2 dual-sided solar module dramatically amplifies energy conversion to provide the highest system efficiency and space management, allowing **up to 30% more energy** than standard solar modules.



### **FEATURES**



### Your Roof Solution



Unified module, Microinverter integrated



Aesthetically all-black design

### **Industry-leading Warranty**

25 Year Product Warranty

30 Year

Performance Warranty

### **Highest Performance**

- N-Type HJT Cell technology
- Superior low and oblique light performance
- · Split cell structure for higher shading tolerance
- · Double sided power generation
- Parallel Circuitry maximises energy production

### **Engineered Durability**

- · Flexible cell connection technology
- Aerospace adhesive reinforce cell connections
- · Dual glass structure for increased durability
- Salt Mist Spray tested and certified

### **Maximum Safety**

- Low voltage parallel design
- Zero Potential Induced Degradation
- AC Module design optimisation



## FUSION 2 | REA-HD108N-440

### **AC Electrical Data**

Inverter Model	IQ8HC ACM	Nominal Frequency	50 Hz
Maximum Apparent Power	384 VA	Min/Max. Frequency	45/55 Hz
Rated Apparent Power	380 VA	Total Harmonic Distortion	<5%
Min/Max. Grid Voltage	184/276 V	Overvoltage Class AC Port	III
Max. Output Current	1.67 A	Nighttime Power Loss	50 mW
Max. Units per single-phase 20 A circuit	10 (L+N) Single-phase	Power Factor Setting	1.0
Inverter Maximum Efficiency	97.4%	Power Factor Range	0.8 leading 0.8 lagging

### **Mechanical Parameters**

Cell Type	N-Type HJT M10	Glass	2.0 mm ARC Glass Front and Rear
Junction Box	Tripple design IP68, 3 diodes	Frame	Black Anodised Aluminium Alloy
Cable Detail	4 mm²   12 AWG, 1000 mm	Weight	24 kg
Connector	Stabuli MC4 EVO2	Dimension	1722 mm x 1134 mm x 30 mm

### **Electrical Characteristics**

TEST METHOD		STC	COMBINED WITH REAR (10%)	COMBINED WITH REAR (20%)
Max Power P <sub>MAX</sub> (W)		440	484	528
Open Circuit Voltage, V <sub>oc</sub> (V)		38.6	37.7	37.9
Short Circuit Current I <sub>SC</sub> (A)		14.25	16.08	17.9
Max Power Voltage, $V_{\text{MP}}$ (V)		32.7	31.7	32.0
Max Power Current I <sub>MP</sub> (A)		14.36	15.17	16.4
Module Efficiency (%)		22.53		
STANDARDS				
STC	1000 W/m², 25°C, AM 1.5	NOCT	800	) W/m², 20°C, AM 1.5, wind speed 1m/s
TEMPERATURE RATING (STC)				
Temperature Coefficient of I <sub>SC</sub>	+0.045% / °C	Tempera	ture Coefficient of P <sub>MAX</sub> (W)	-0.30%/°C
Temperature Coefficient of V <sub>oc</sub>	-0.25% / °C			
WARRANTY		LINEAR F	POWER WARRANTY	
Product Warranty	25 years	100%	99.0%	
Performance Warranty	30 years linear	95%		
Backed By	Munich RE	85% — 85% — 75% — 0	1 5 10 15	89.4%

### **Operation Parameters**

ss Class II
g Class A / UL Type 1 or 2
Design Load 6000 Pa   125 lb/ft <sup>2</sup>
Design Load 5400 Pa   1.5 Safety Factor
ct Test 25 mm Hailstone at 23 m/s
9

### **Qualifications and Certificates**







### Contact

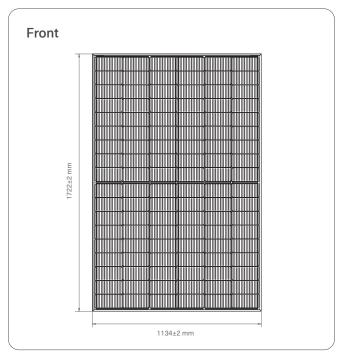
Unit 6, 19 Lennox Street, Redland Bay, QLD 4165, Australia

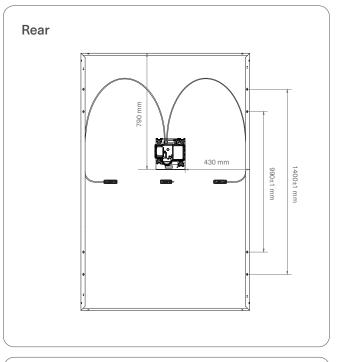
PH: 1300 360 047

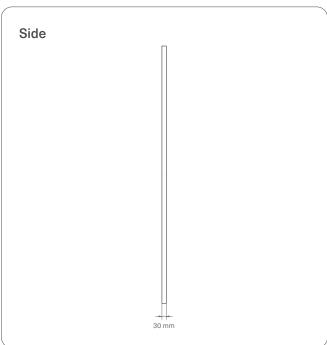
E: engineering@reapower.com.au

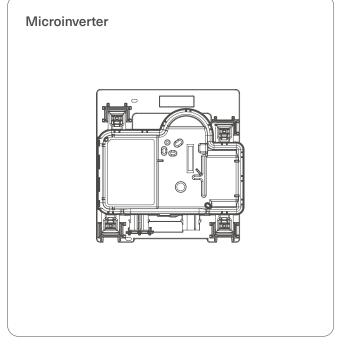
W: www.reapower.com.au











Engineered in Australia
Specifications included in this datasheet are subject to change without notice.
©2022 REA Power. All Rights Reserved.